

Wealth And Inequality In America: The Rich are getting Richer and the Poor are getting Poorer

By <u>Gus Lubin</u> Global Research, May 08, 2010 <u>Business Insider</u> 9 April 2010 Region: <u>USA</u> Theme: <u>Poverty & Social Inequality</u>

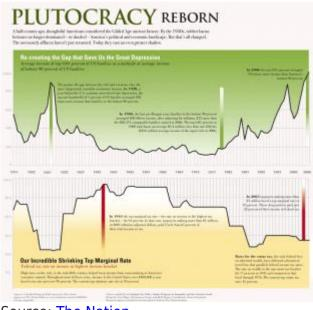
The rich are getting richer and the poor are getting poorer.

Cliché, sure, but it's also more true than at any time since the Gilded Age.

The poor are getting poorer, wages are falling behind inflation, and social mobility is at an all-time low.

Here's 15 Mind-Blowing Charts About Wealth And Inequality In America

The gap between 1% and everyone else hasn't been this bad since the roaring Twenties

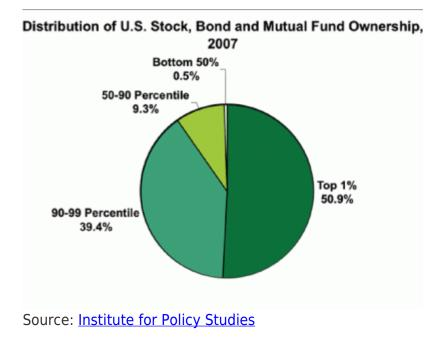


Source: The Nation

Half of America has only 2.5% of the wealth



Half of America has only 0.5% of the stocks and bonds



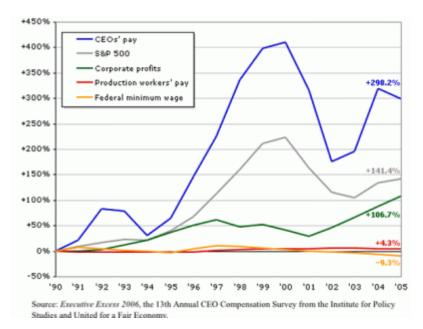
Look at the gap grow!



Figure 5: Share of capital income earned by top 1% and bottom 80%, 1979-2003

Source: Professor G. William Domhoff

The last two decades were great... except for American workers



Real average earnings have not increased in 50 years

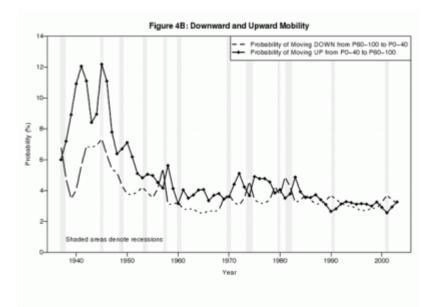


ource: Bureau of Labor Statistics, <u>Current Employment Statistics</u>, Average Hourly Earnings in 982 Dollars. Converted to 2008 dollars with CPI-U.

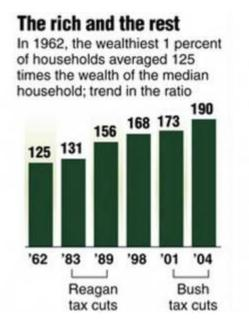
But savings rates are sinking



Poor Americans have a SLIM CHANCE of rising to the upper middle class



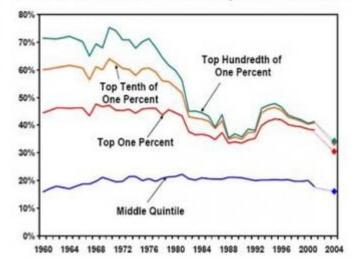
Republican tax cuts have significantly increased the gap



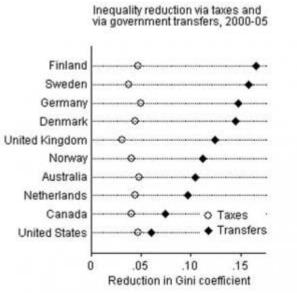
Source:

Taxes get better and better for the rich

Highest-Income Households Have Seen Sharp Drops in Tax Rates Effective Federal Tax Rates, 1960-2001, and Projected Tax Rates for 2004*



America spreads the wealth FAR LESS than other developed countries



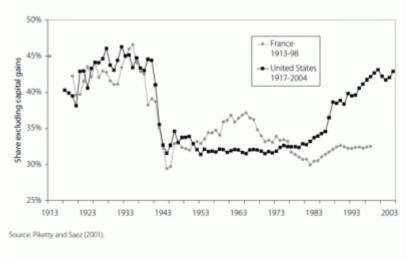
America's income spread is nearly twice the OECD average

2005*, \$'000 #					R	1000			E
O Average Inco					40	1000		-	12h
0	10	20	30	40	50	10	10	10 10	90 1
Terkey					100		100		1
Nexico	110 L					10	884	30	
Peland		1.0					St	10	
Czech Republic	ritire		-4				en e	1	No.
Italy		TIN T	T -		415			Nº	Nº.
Spalin				_	-1				127
South Korea		TOT	-		4	1 10	1 2	200	14
				_		1.164	A COL	1.11	1
Sweden				_		чэ.		197	
ECD average		L DO				_ ~ e	4 3	1	
France	Ċ.	II I I I I I	1 1			L.	15	0	
Germany	C T						121	PA	
Japan			n' T				1.62		
Australia	F T	1110	11			100	1 10		
Canada	1	TIT	101	- - -	_		-	Sant's	100
Norway		111	161			-		1	
titals	1 H H		16	-	-	_	-		
Netherlands					_	_	-		
					-	-			
United States			10			-		-	
axembourg			Π	10					

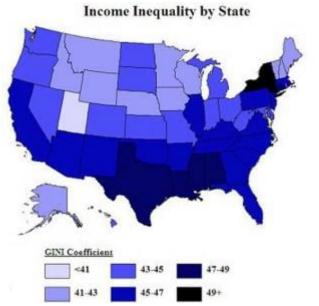
Source: Economist

The gap is NOT growing in many countries, like France

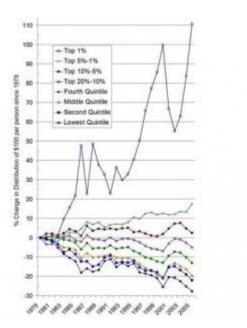
FIGURE 8E Top decile income share in France and in the United States




Inequality is worst around Wall Street and Oil Land



If you aren't in the top 1%, then you're getting a bum deal



Now read...



20 Cities That Have Completely Missed The Recovery

The original source of this article is <u>Business Insider</u> Copyright © <u>Gus Lubin</u>, <u>Business Insider</u>, 2010

Comment on Global Research Articles on our Facebook page

Become a Member of Global Research

Articles by: Gus Lubin

Disclaimer: The contents of this article are of sole responsibility of the author(s). The Centre for Research on Globalization will not be responsible for any inaccurate or incorrect statement in this article. The Centre of Research on Globalization grants permission to cross-post Global Research articles on community internet sites as long the source and copyright are acknowledged together with a hyperlink to the original Global Research article. For publication of Global Research articles in print or other forms including commercial internet sites, contact: publications@globalresearch.ca

www.globalresearch.ca contains copyrighted material the use of which has not always been specifically authorized by the copyright owner. We are making such material available to our readers under the provisions of "fair use" in an effort to advance a better understanding of political, economic and social issues. The material on this site is distributed without profit to those who have expressed a prior interest in receiving it for research and educational purposes. If you wish to use copyrighted material for purposes other than "fair use" you must request permission from the copyright owner.

For media inquiries: publications@globalresearch.ca